DECEMBER

s.s.Veendam / s.s.Volendam



Holland America Cruises



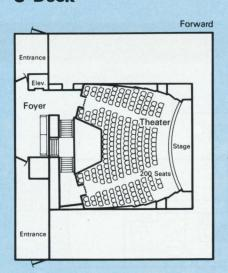








C-Deck



Technical Particulars s.s. Veendam and s.s. Volendam

Length overall 188 m or 617 ft. Breadth 25,6 m or 84 ft. Draught 8,3 m or 27 ft. Service speed approx. 21 knots. Gross Register Tons 23,500.

All rooms are fully air-conditioned and equipped with private facilities. Both vessels are stabilizer-equipped.

Many rooms have additional berths, which are indicated by letters of the deck plan.

The s.s. Veendam and the s.s. Volendam are registered in the Netherlands Antilles.


Your Travel Agent:

THE SANTESL CHANTERS

Manhasset

580 PLANDOME ROAD

627-5700

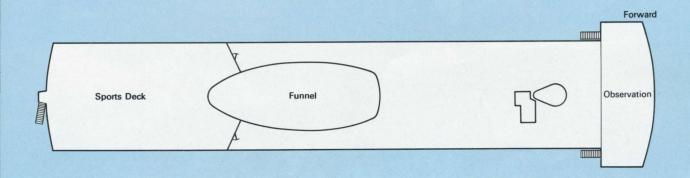






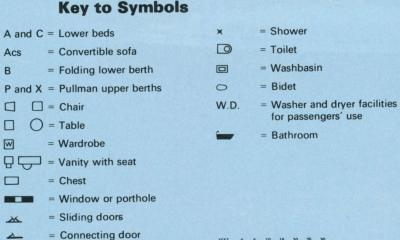
Deluxe Su consisting room and si room with b toilet.

Sports Deck

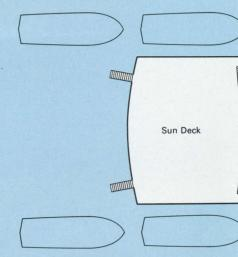


Key to Symbols

= Bath with overhead shower



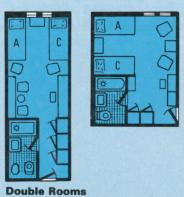
Navigation Deck (Rooms 20



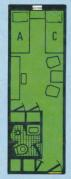
I Accommodations Aboard the s.s. Veendam and s.s. Volendam



es double beding room, each th, shower and



Double Rooms with bath, shower and toilet.

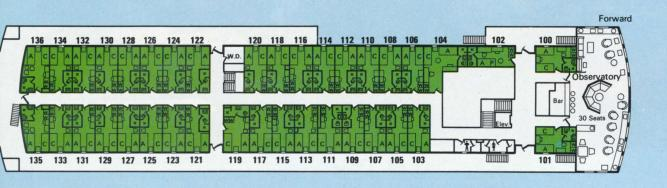


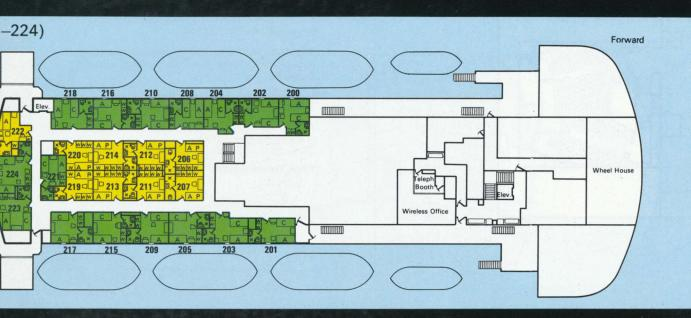
Double Rooms
with shower and toilet.



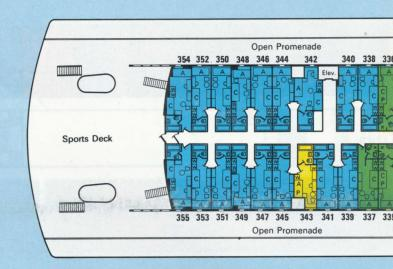
Single Rooms with shower and toilet.

un Deck (Rooms 100-136)

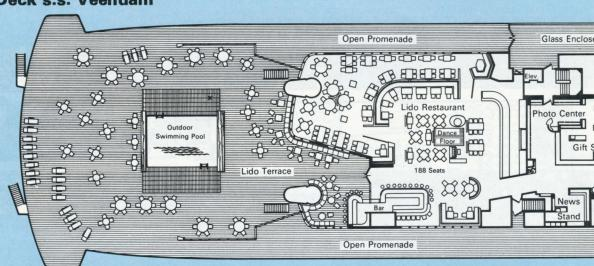




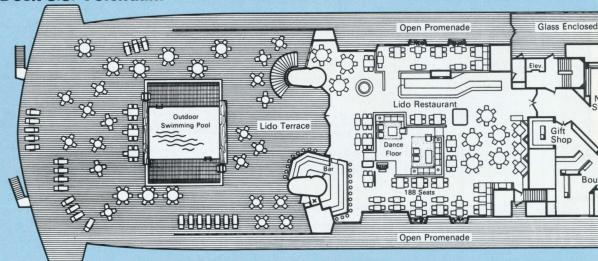
Boat Deck (Rooms 300-355)

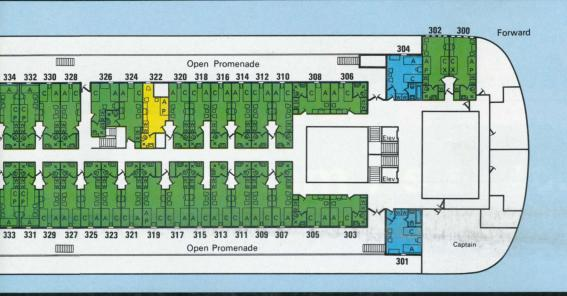


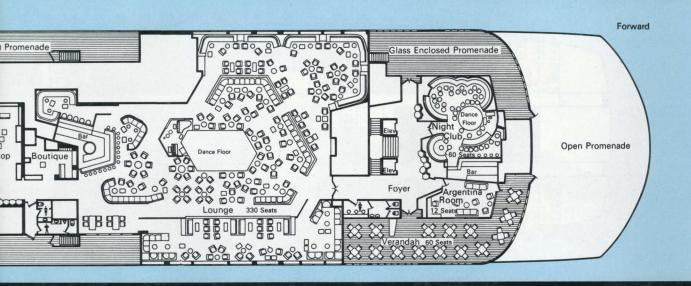
Promenade Deck s.s. Veendam

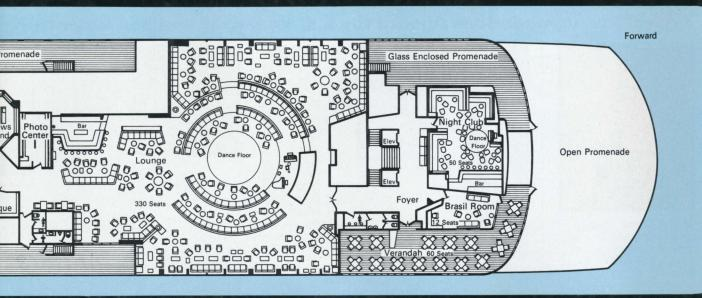


Promenade Deck s.s. Volendam

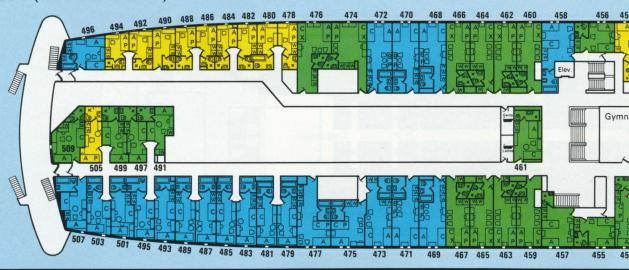




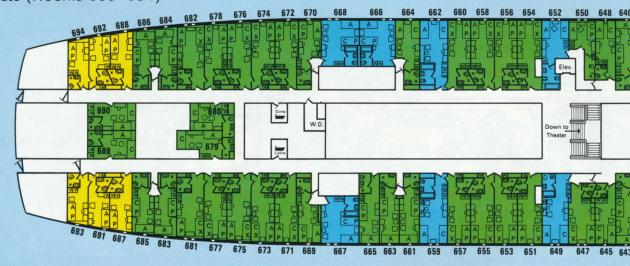




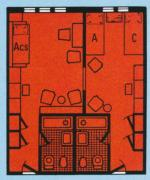
Upper Deck (Rooms 400-509)



Main Deck (Rooms 600-694)

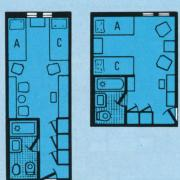


Typical Accommodations Aboard the s.s. Veendam and s.s. Volendam



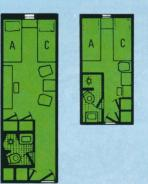
Deluxe Suites

consisting of double bedroom and sitting room, each room with bath, shower and toilet.



Double Rooms

with bath, shower and toilet.

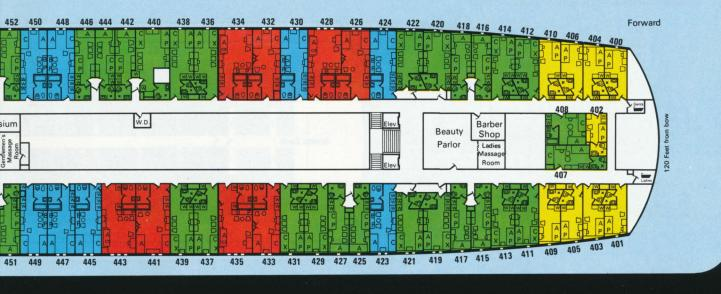


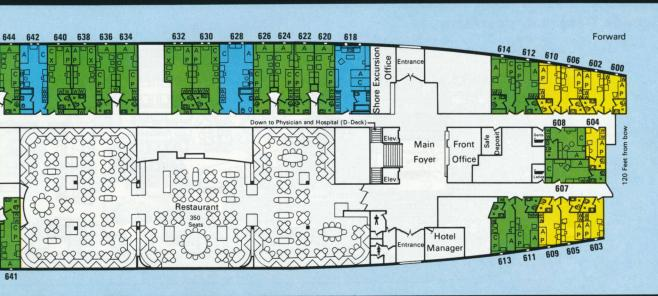
Double Rooms

with shower and toilet.



Single with sho





Key to Symbols

ooms

wer and toilet.

A and C = Lower beds = Shower 0 = Toilet = Convertible sofa = Washbasin = Folding lower berth 0 = Bidet P and X = Pullman upper berths = Washer and dryer facilities = Chair W.D. for passengers' use O = Table = Bathroom = Wardrobe W □ □ = Vanity with seat = Chest = Window or porthole = Sliding doors X = Connecting door = Bath with overhead shower